# Monitoring for Vehicle Velocity and Acceleration Using An Accelerometer

by Kusworo Adi

Submission date: 10-May-2020 09:14AM (UTC+0700) Submission ID: 1320571501 File name: for\_Vehicle\_Velocity\_and\_Acceleration\_Using\_An\_Accelerometer.pdf (621.78K) Word count: 1975 Character count: 10274



International Journal of Innovative Research in Advanced Engineering (IJIRAE) ISSN: 2349-2163 Issue 11, Volume 4 (November 2017) www.ijirae.com



# MONITORING FOR VEHICLE VELOCITY AND ACCELERATION USING AN ACCELEROMETER

### Catur Edi Widodo

Physics Department, Faculty of Science and Mathematics, Diponegoro University, Semarang, Indonesia <u>catur.ediwidodo@gmail.com</u>

Kusworo Adi

Physics Department, Faculty of Science and Mathematics, Diponegoro University, Semarang, Indonesia kusworoadi@gmail.com

Manuscript History Number: IJIRAE/RS/Vol.04/Issue11/NVAE10086 DOI: 10.26562/IJIRAE.2017.NVAE10086 Received: 24, October 2017

Final Correction: 30, October 2017 Final Accepted: 06, November 2017

Published: November 2017

Editor: Dr.A.Arul L.S, Chief Editor, IJIRAE, AM Publications, India

**Citation:** Widodo, C. E. & Adi, K. (2017). MONITORING FOR VEHICLE VELOCITY AND ACCELERATION USING AN ACCELEROMETER. IJIRAE:: International Journal of Innovative Research in Advanced Engineering, IV, 20-23. doi: 10.26562/IJIRAE.2017.NVAE10086

Copyright: ©2017 This is an open access article distributed under the terms of the Creative Commons Attribution License, Which Permits unrestricted use, distribution, and reproduction in any medium, provided the original author and source are credited.

**Abstract-**- Vehicles play a major role in this globalization era and their increasing use in everyday life comes with greater risks for accidents. On the other hand, people are not really aware of the necessity for safe driving, as evident in the number of people breaking traffic regulation. This research is aimed at building a system of vehicle velocity and acceleration monitoring using an accelerometer with ADXL345protocol and Raspberry Pi minimum system. The program in Raspberry Pi is written using Python. Programming is initialized with SMB (system management bus) function, followed by setting for data transfer velocity and command program to read the accelerometer, as well as a command to display data output. For validation purposes, output from the accelerometer sensor system is compared to that of accelerometer sensor embedded in cellular telephone using accelerometer analyzer software. Sensor readings are kept in files of text format.

Keywords: movement orientation, speed, acceleration, accelerometer sensor, gyroscope sensor

#### I. INTRODUCTION

Vehicles play major roles in this globalization era, starting from their core function as transportation means, distribution of goods, down to vehicle modification for specific purposes such vehicles for heavy duty work, firefighter trucks, and even to race cars that become a sport. Increasing number of vehicle use in everyday life lead to more accidents. This is made worse by the fact that people are not yet really aware of driving safety, with many of them still breaking traffic regulation. Traffic accidents are caused by the arrogance and ego of drivers (human error), lack of road infrastructure and vehicle conditions, among other things. One of the ways to prevent accidents is by making a vehicle velocity and acceleration monitoring instrument. This is meant to know vehicle condition on the road and whenever an accident takes place. Vehicle velocity and acceleration can be detected to determine exactly when an accident may take place and the possible extent of the resulting impact.

IJIRAE: Impact Factor Value – SJIF: Innospace, Morocco (2016): 3.916 | PIF: 2.469 | Jour Info: 4.085 | ISRAJIF (2016): 3.715 | Indexcopernicus: (ICV 2015): 47.91

IJIRAE © 2014-17, All Rights Reserved



### International Journal of Innovative Research in Advanced Engineering (IJIRAE) ISSN: 2349-2163 Issue 11, Volume 4 (November 2017) www.ijirae.com

#### **II. THEORY**

#### Motion, Speed, and Acceleration

Motion or displacement of a point takes place at a certain time. There are two types of motion, translation and rotation. Translation happens on a straight plane, while rotation occurs on a circular plane. Velocity is the distance or displacement a point covers at a certain time and it is a vector [1]. Final velocity is defined as initial velocity plus acceleration at a certain time and is written in the following formula:

$$v_{0} = V_{0} + at$$
(1)

Where  $V_t$  is the final velocity in meters per second (m/s),  $V_0$  is initial velocity in meters per second (m/s), a is acceleration in meters per squared second (m/s<sup>2</sup>), and t is time in second (s). Based on that definition, angular velocity is defined as displacement of the angular position of a point per time. Meanwhile, acceleration is changes in velocity at a certain time. It is also a vector and is written mathematically as:

$$a = \Delta V / \Delta t$$
 (2)

Where a is average velocity in meters per squared second (m/s<sup>2</sup>),  $\Delta V$  is changes in velocity in meters per second (m/s), and  $\Delta t$  is changes in time in second (s).

#### Accelerometer

Accelerometer is a sensor that can measure velocity, detect and measure vibration, and measure acceleration due to gravity. One of its uses is to detect motion, such as feet when people are walking. It is also used to detect hand motion for game consoles, as accelerometer sensors can be attached to a hand and detect the velocity of that hand motion. Distance and direction of a movement can be measured from the velocity detected by an accelerometer. This measured acceleration is the result of recorded object movement related to changes in mass the accelerometer sensor detects [2].

## Raspberry Pi

Raspberry Pi is a microcomputer with a credit card size. Its exact dimension is 85 mm x 56 mm and it functions like a normal computer [3, 4]. This means that Raspberry Pi can do just about anything an ordinary computer can. It is developed by The Raspberry Pi Foundation that focuses on education for people of all ages. Raspberry Pi comes with a system of Broadcom BCM2835 chip (SoC), covering ARM1176JZF-S 700 MHz processor, Video Core IV GPU, and was initially marketed with a 256 megabyte RAM, but then later upgraded to 512MB. It also has a built-in hard disk or solid-state drive, but it takes an SD card for both booting and long term data saving. One advantage Raspberry Pi over an ordinary PC is its general purpose input output (GPIO) that allows it to be easily connected to another device [5, 6].

#### **III. METHOD**

The data acquisition system consists of some parts including an accelerometer as the motion sensor, Raspberry Pi as a data processing computer, and a micro SD card as the data storage device. The block diagram of this system is shown in Figure 1.



#### Figure1. Block diagram.

Accelerometer ADXL345 consists of four (4) main pins; Vcc, ground, SCL, and SDA. The Vcc pin is connected to a 5V DC output voltage from the Raspberry Pi minimum system circuit, the ground pin is connected to the Raspberry Pi ground, the SCL pin of the accelerometer is attached the GPIO 1 pin of the Raspberry Pi. SCL and SDA pins serve to communicate I2C data. In principle, accelerometer sensors read orientation values of acceleration and by using an integral calculation, velocity values at certain times are obtained.

## **IV.RESULT AND DISCUSSION**

Data obtained when vehicles accelerate are given in Table 1, while the resulting velocity and acceleration calculations are shown in Figure 2. Data obtained when vehicles decelerate are given in Table 2, whereas the resulting velocity and acceleration calculations are given in Figure 3. Meanwhile, data for vehicles who were initially stationary, and then slowly moved, and finally stopped, are provided in Figure 4.

IJIRAE: Impact Factor Value – SJIF: Innospace, Morocco (2016): 3.916 | PIF: 2.469 | Jour Info: 4.085 | ISRAJIF (2016): 3.715 | Indexcopernicus: (ICV 2015): 47.91

IJIRAE © 2014-17, All Rights Reserved



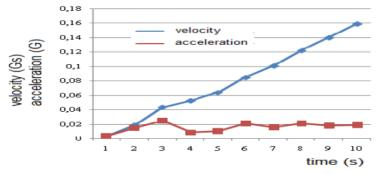
# International Journal of Innovative Research in Advanced Engineering (IJIRAE)ISSN: 2349-2163Issue 11, Volume 4 (November 2017)www.ijirae.com

A (G)x	ay (G)	az (G)	vx (Gs)	vy (Gs)	Vz (Gs)
0.004	-0.004	-0.026	0.004	-0.004	-0.026
0.015	-0.014	0.031	0.019	-0.018	0.005
0.025	-0.012	-0.015	0.044	-0.03	-0.01
0.009	-0.013	-0.015	0.053	-0.043	-0.025
0.011	-0.013	-0.01	0.064	-0.056	-0.035
0.021	-0.012	-0.018	0.085	-0.068	-0.053
0.016	-0.012	-0.022	0.101	-0.08	-0.075
0.021	-0.023	-0.026	0.122	-0.103	-0.101
0.018	-0.007	-0.023	0.14	-0.11	-0.124
0.019	-0.015	-0.022	0.159	-0.125	-0.146

# Table1. Data of accelerating vehicles

# Table2. Data of decelerating vehicles

ax (G)	ay (G)	az (G)	vx (Gs)	vy (Gs)	vz (Gs)
-0.008	0.005	0.002	0.07	-2.132	-0.221
-0.009	0.005	0	0.061	-2.127	-0.221
-0.012	0.007	-0.002	0.049	-2.12	-0.223
-0.004	0.005	0	0.045	-2.115	-0.223
-0.01	0.005	0	0.035	-2.11	-0.223
-0.006	0.005	-0.003	0.029	-2.105	-0.226
-0.012	0.005	0.001	0.017	-2.1	-0.225
-0.01	0.007	0	0.007	-2.093	-0.225
-0.003	0.004	0.002	0.004	-2.089	-0.223
-0.004	0.004	0.001	0	-2.085	-0.222





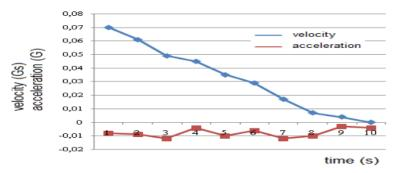


Figure 3.Vehicle velocity and acceleration upon decelerated.

IJIRAE: Impact Factor Value – SJIF: Innospace, Morocco (2016): 3.916 | PIF: 2.469 | Jour Info: 4.085 | ISRAJIF (2016): 3.715 | Indexcopernicus: (ICV 2015): 47.91

IJIRAE © 2014-17, All Rights Reserved



# International Journal of Innovative Research in Advanced Engineering (IJIRAE)ISSN: 2349-2163Issue 11, Volume 4 (November 2017)www.ijirae.com

It can be seen in Figure 4 that the vehicle is initially motionless with an initial velocity of 0. Once acceleration is applied, its velocity gradually increases and it is positive. Meanwhile, in Figure 3, when the vehicle undergoes deceleration, the acceleration value read by the accelerometer on the x-axis is negative. This is because the vehicle is moving against the normal direction of the x-axis. The vehicle is initially in motion, but when acceleration in the opposite direction is given, it slows down and finally stops.

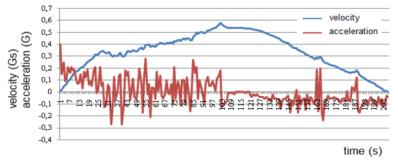


Figure 4. Vehicle velocity from being stationary, moving slowing, and being stopped

On the other hand, for the vehicle that is initially stationary, then moved, and finally stopped (Figure 4), the initial velocity and acceleration are both zero, but then they increase in value into positive, and then upon being decelerated, the velocity is still positive, but the acceleration is negative. As this deceleration process progresses, the velocity and acceleration values approach zero. Finally, the vehicle stops, and both velocity and acceleration values are now zero.

### V.CONCLUSION

Results show that monitoring for velocity and acceleration can be realized by combining a ADXL345 accelerometer sensor with a Raspberry Pi with the help of I2C data communication. Data obtained from this system are time, velocity, and acceleration. These data are saved in the external memory of the Raspberry Pi, in the form of an SD card in the txt. File format.

## REFERENCES

- 1. OpenStacx, 2016, College Physics for AP Courses, OpenStacx Rice University, Texas.
- 2. Fraden, J., 1996, Handbook of Modern Sensors, Springer Verlag, New York.
- 3. Monk, S., 2014, Raspberry Pi Cookbook, O'Reilly Media, Sebastopol, California.
- 4. Upton, E. and Halfacree, G., 2012, Raspberry Pi User Guide, John Wiley & Sons Ltd., West Sussex, United Kingdom
- 5. Shilpashree K.S, Lokesha, H., and Shivkumar, H., 2015, Implementation of Image Processing on Raspberry Pi, International Journal of Advanced Research In Computer and Communication Engineering, Vol. 4, No. 5.
- 6. Ujjainiya, L., and Chkravarthi, M.K., 2015, Raspberry-Pi Based Cost Effective Vehicle Collision Voidance System Using Image Processing, ARPN Journal of Engineering and Applied Science, Vol. 10, No. 7.

IJIRAE: Impact Factor Value – SJIF: Innospace, Morocco (2016): 3.916 | PIF: 2.469 | Jour Info: 4.085 | ISRAJIF (2016): 3.715 | Indexcopernicus: (ICV 2015): 47.91

IJIRAE © 2014-17, All Rights Reserved

# Monitoring for Vehicle Velocity and Acceleration Using An Accelerometer

ORIGIN	IALITY REPORT				
-	<b>%</b> ARITY INDEX	<b>4%</b> INTERNET SOURCES	<b>3%</b> PUBLICATIONS	6% STUDENT P	APERS
PRIMA	RY SOURCES				
1	Submitte Student Paper	d to Far Eastern	University		1%
2	www.inte	rnationaljournal	ssrg.org		<b>1</b> %
3	Submitted to Starpoint Senior High School Student Paper			1%	
4	Submitte Student Paper	d to Central Que	eensland Unive	ersity	1%
5	docplaye				1%
6	Autonom Functions	ng Hsu, Chih-Ku ous Gain and P s of Symmetrica ctric Sensors", J s, 2004	hase Tailoring Ily Distributed	Transfer	1%



8	www2.oardc.ohio-state.edu	< <b>1</b> %
9	ijesc.org Internet Source	<1%
10	www.ijcrd.com Internet Source	<1%

Exclude quotes	Off	Exclude matches	Off
Exclude bibliography	Off		

# Monitoring for Vehicle Velocity and Acceleration Using An Accelerometer

GRADEMARK REPORT	DEMARK REPORT		
FINAL GRADE	GENERAL COMMENTS		
/0	Instructor		
PAGE 1			
PAGE 2			
PAGE 3			
PAGE 4			